

The 3<sup>rd</sup> Annual AIMA Japan Eurekahedge Investor Survey June 2016

Disclaimer: The contents of this presentation are confidential and may not be reproduced, distributed and/or disclosed to any external parties without obtaining prior written consent from Eurekahedge Private Limited.



### **EXECUTIVE SUMMARY**

#### **Executive Summary**

Eurekahedge was commissioned by AIMA (Japan) to conduct a survey of investors with mandates to invest in Japan. The survey itself was conducted from February 2016 to May 2016 to gauge important insights into market sentiment, investment trends, and key regulatory challenges facing the Asian asset management industry, with a particular emphasis on the outlook for Japan. There were 88 respondents to this survey, whose key findings can be summarized as follows:

The overall trend for this year's survey was that there was not a significant change in the survey respondents' market outlook, investment trends, or their perceived challenges going forward. It should be said however, that the degree of pessimism towards the Japanese economy and government policies has increased when compared to last year's results.

#### **Market Outlook**

- There was a significant shift in the respondents' evaluation of Abenomics. In the 2015 survey, 72% had thought Abenomics was 'successful', while 23% thought it was 'partially successful'. For the 2016 survey, only 16% thought it was 'successful', which points to a significant change in a just one year.
- In the 2015 survey, 20% thought there would be growth in the Japanese economy in 2015, and 42% in 2016. For the 2016 survey, only 6% thought there would be growth in 2016 and 13% in 2017, as 31% thought there would be growth in 2018 2019. 36% responded 'not in the foreseeable future.'
- The respondents' outlook for the major indices as of the end of the year were lower than they were last year. For example, for last year's survey, 85% thought that the Nikkei 225 would end the year above 20,000, but for this year, only 5% think so. Likewise, 72% thought that the USD/JPY rate would end the year at above 120, but this year, the market view is about evenly split 50-50 at 110.



### **EXECUTIVE SUMMARY**

#### **Investment Trends**

- 79% of the respondents did not indicate any change in their overall asset mix for 2016. Those who indicated a change decreased their allocation to hedge funds (asset-weighted basis).
- Asia ex. Japan and North America were the preferred geographical mandated areas for increased investment, while Fund of Hedge Funds and Private Equity were the favoured asset classes if exposure to alternatives were to be increased. Long/Short Equities, CTA/Managed Futures, and Global Macro were the preferred strategies.
- Within the most important factors that influence investor's decision to invest; 'Risk-adjusted Returns' retained the top spot, while 'Corporate Governance' slipped from second to fourth.

#### **Challenges Going Forward**

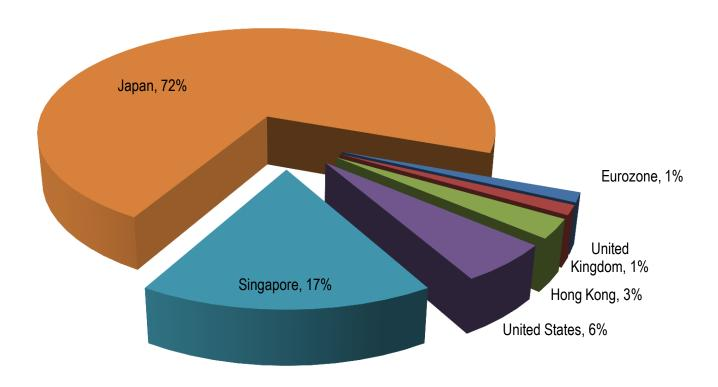
- Among the regulatory issues, the Dodd-Frank Act was seen as the most serious challenge (33%), followed by the Basel III Accords (31%).
- China (both economic slowdown and expansionist policies in the South China Sea) was perceived to be the most significant geopolitical challenge (40%), followed by an economic slowdown in the US (32%).
- While 43% believe that a financial crisis of the likes of 2008 is unlikely to happen this year, 57% feel its chances cannot be dismissed with 39% indicating a high probability for a major crisis and 18% indicating a neutral stance.



# SECTION I: RESPONDENT PROFILE

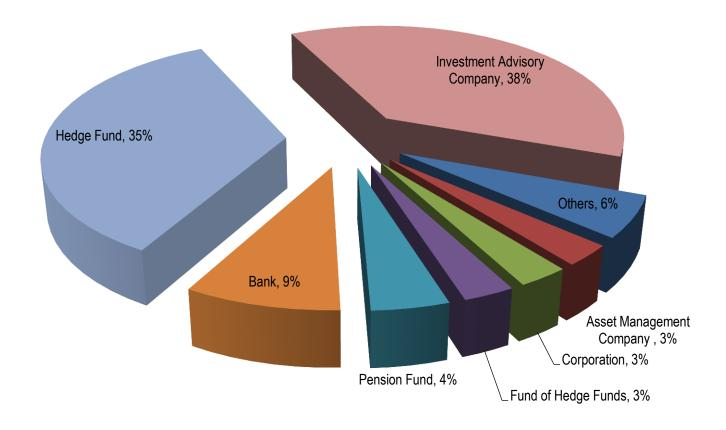


# RESPONDENT PROFILE (LOCATION)



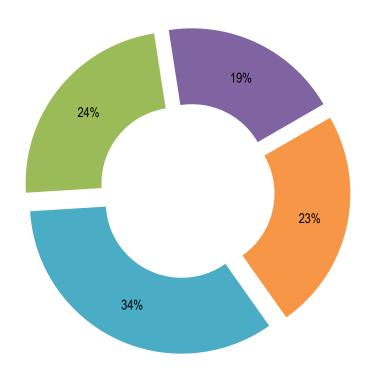


# RESPONDENT PROFILE (SECTORAL BREAKDOWN)





# RESPONDENT PROFILE (SIZE OF AUM OR FUNDS)



- More than US\$10,000 million
- US\$1,000 million- less than US\$10,000 million
- US\$100 million less than US\$1000 million
- US\$1 million less than US\$100 million

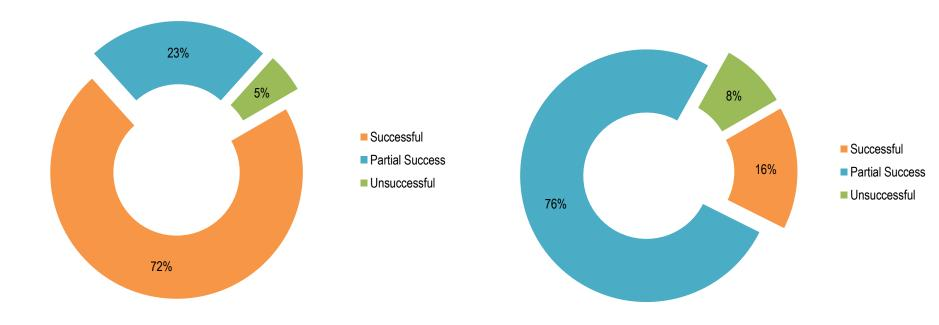


# SECTION II: MARKET OUTLOOK



### MARKET OUTLOOK (ABENOMICS IN 2015 and 2016)

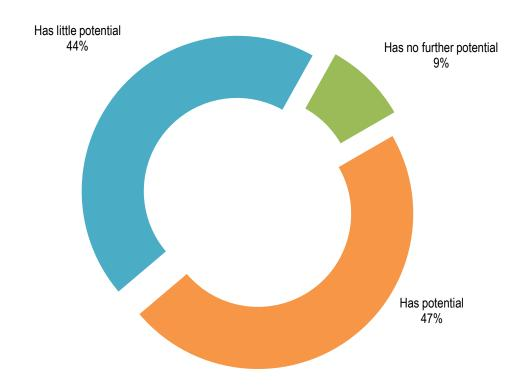
2015 2016





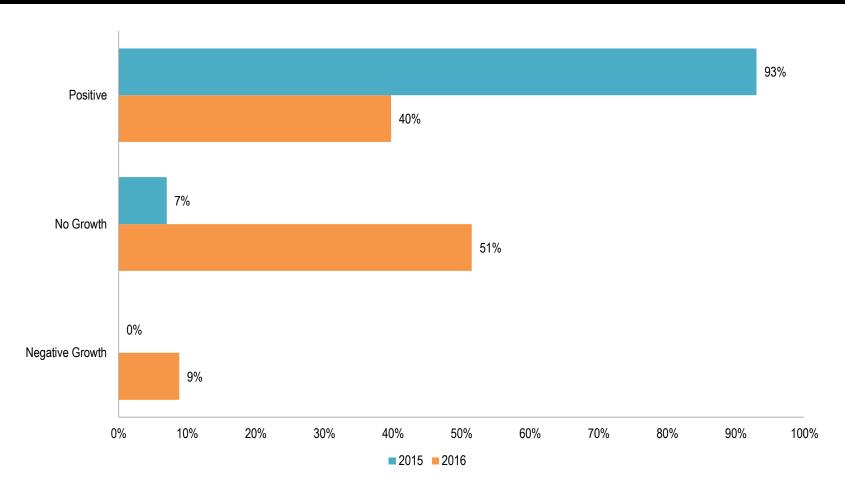
## MARKET OUTLOOK (FUTURE EXPECTATIONS ON ABENOMICS)

### 2016



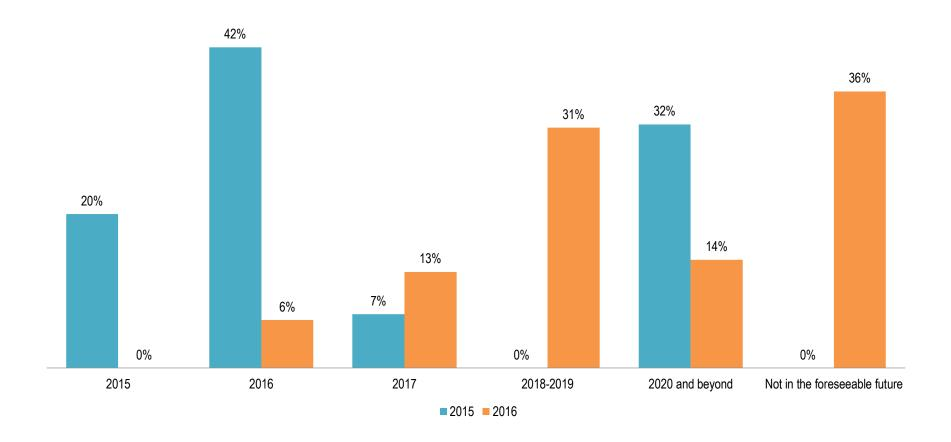


## MARKET OUTLOOK (JAPANESE ECONOMY IN 2016)





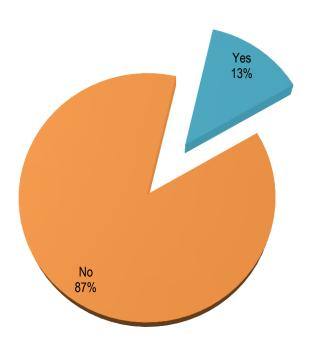
## MARKET OUTLOOK (FUTURE GROWTH OF JAPANESE ECONOMY)

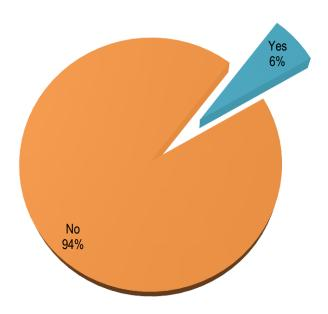




# MARKET OUTLOOK (BOJ INFLATION TARGET)

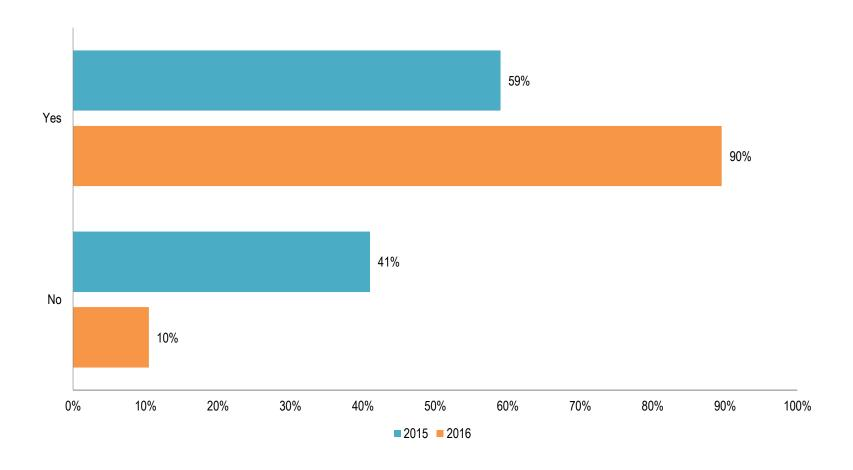
2015 2016





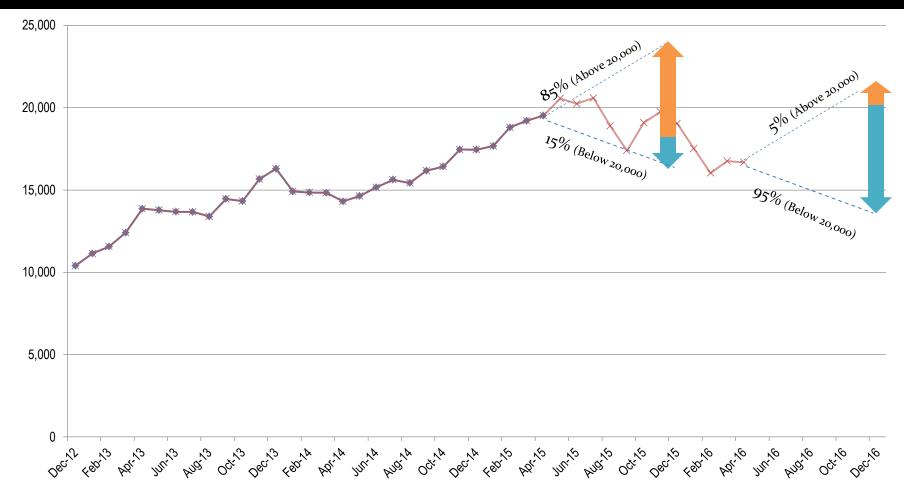


## MARKET OUTLOOK (ADDITIONAL QE EXPECTATIONS)



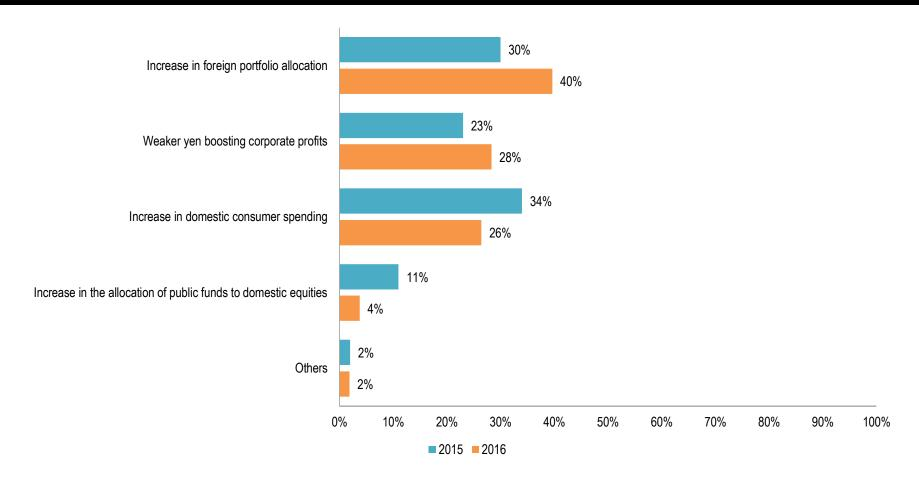


### MARKET OUTLOOK (NIKKEI 225 INDEX AT END-2016)



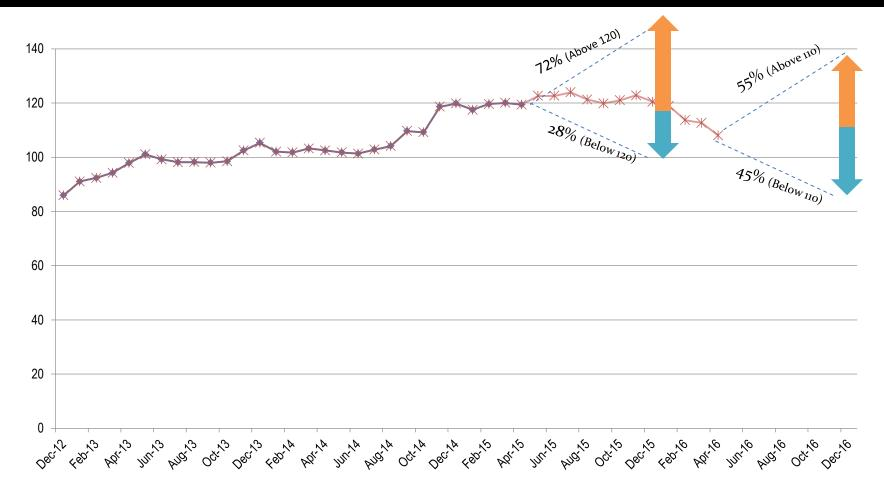


### MARKET OUTLOOK (IMPORTANT FACTORS SUPPORTING JAPANESE EQUITY VALUATIONS)



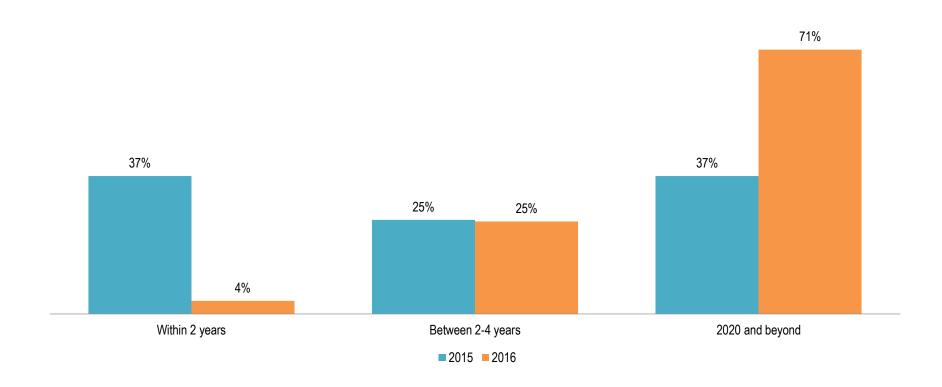


### MARKET OUTLOOK (USD/JPY AT END-2016)





## MARKET OUTLOOK (EXPECTATIONS ON10-YEAR JGB TO BE ABOVE 1.5%)

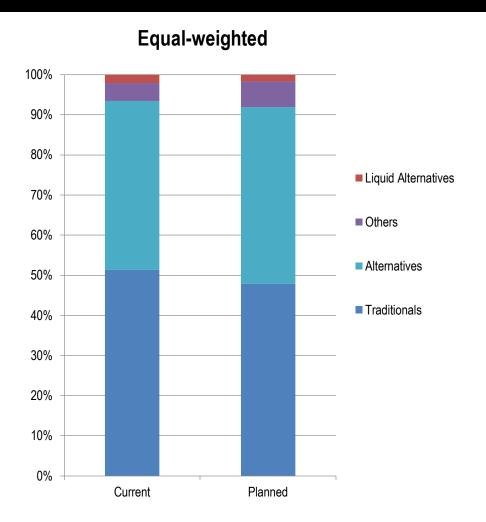


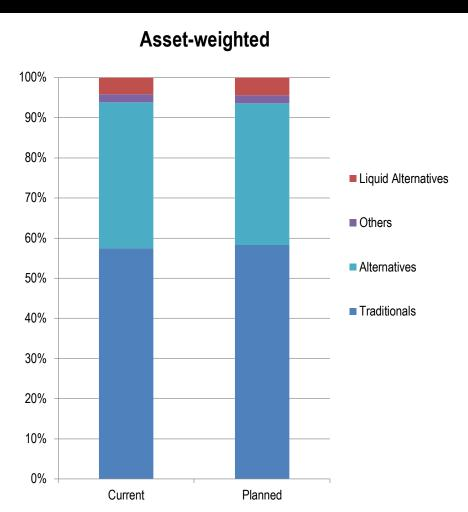


# SECTION III: INVESTMENT TRENDS



### INVESTMENT TRENDS (OVERALL ASSET ALLOCATION)

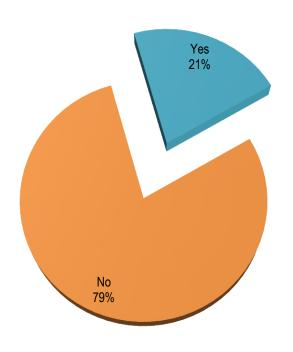




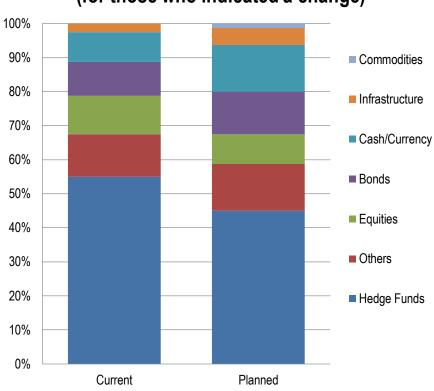


### INVESTMENT TRENDS (EXPECTED CHANGES IN ASSET MIX)

### Do you intend to change your portfolio allocation in the next year?

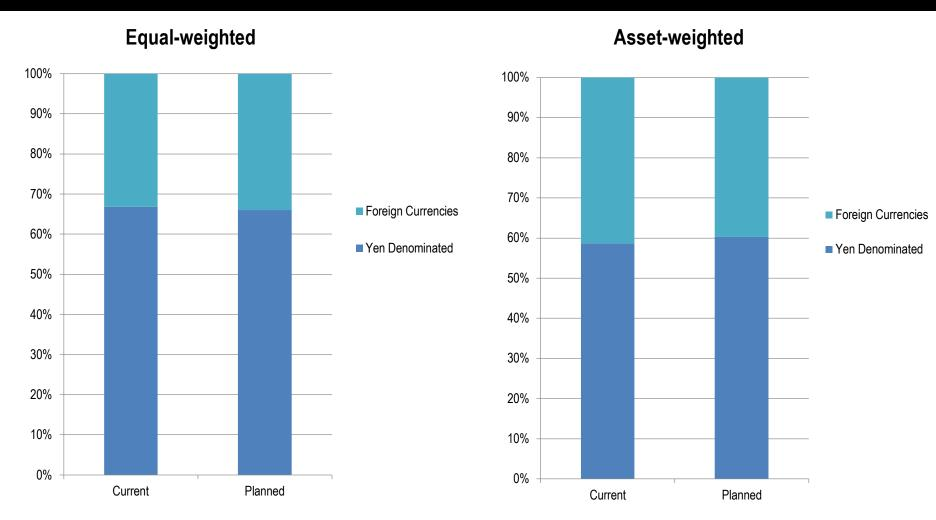


### Asset-Weighted (for those who indicated a change)





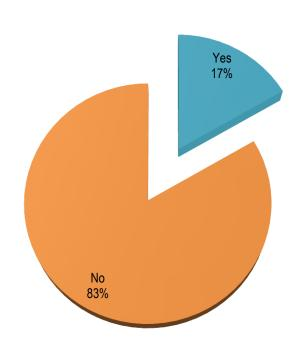
### **INVESTMENT TRENDS** EUREKAHEDGE (CURRENCY DENOMINATION)



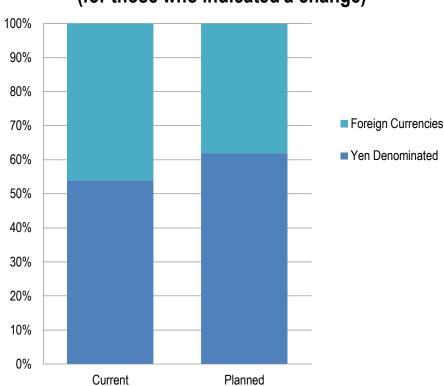


### **INVESTMENT TRENDS EUREKAHEDGE** (CHANGED TO CURRENCY DENOMINATION)

### Do you intend to change the ratio next year?

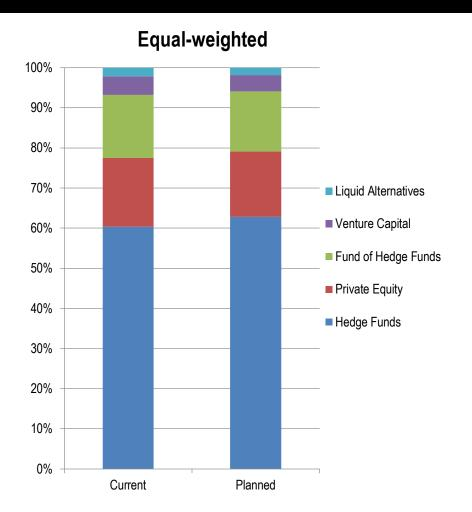


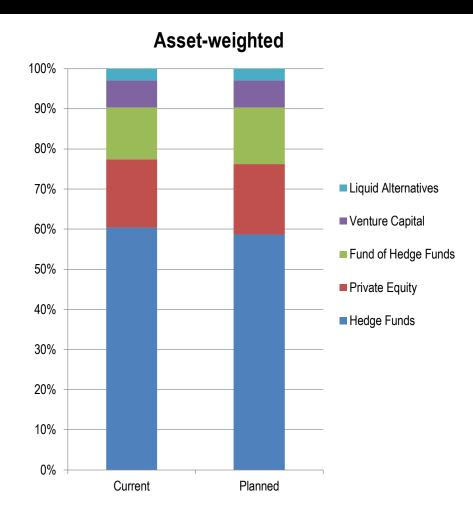
### **Asset-Weighted** (for those who indicated a change)





### INVESTMENT TRENDS (DISTRIBUTION OF ASSETS WITHIN ALTERNATIVE INVESTMENTS)

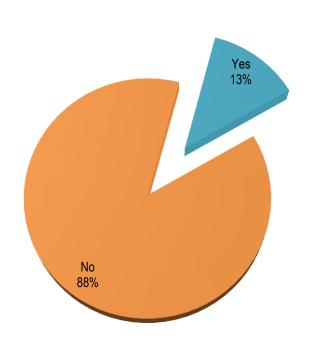




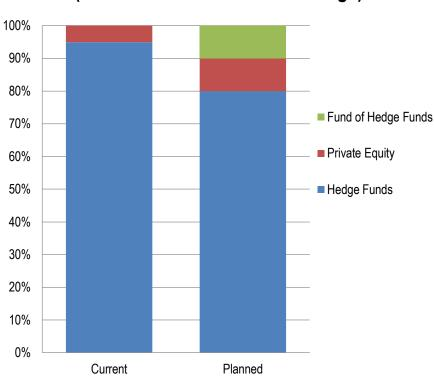


### INVESTMENT TRENDS (DISTRIBUTION OF ASSETS WITHIN ALTERNATIVE INVESTMENTS)

### Do you intend to change the ratio next year?



Asset-Weighted (for those who indicated a change)





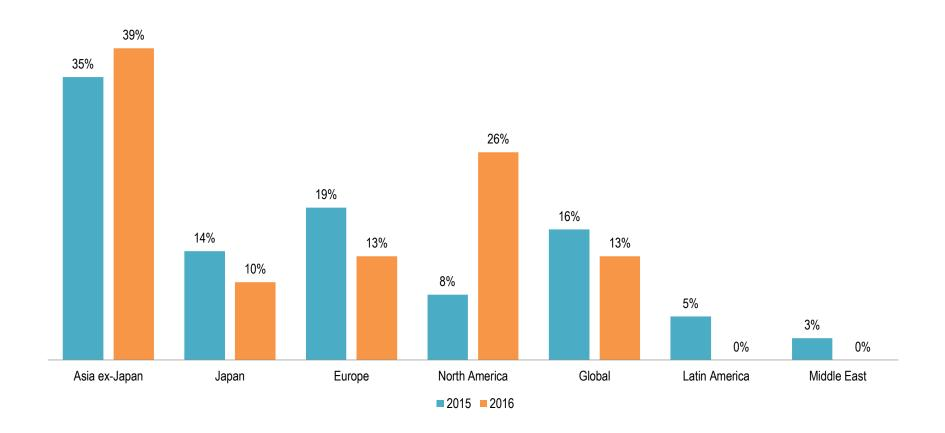
## INVESTMENT TRENDS (ALLOCATION TO HEDGE FUND STRATEGIES)



Others include: Arbitrage, Distressed Debt, Fixed Income, Relative Value, etc. (Due to rounding, numbers presented in the charts may not add up to 100%)

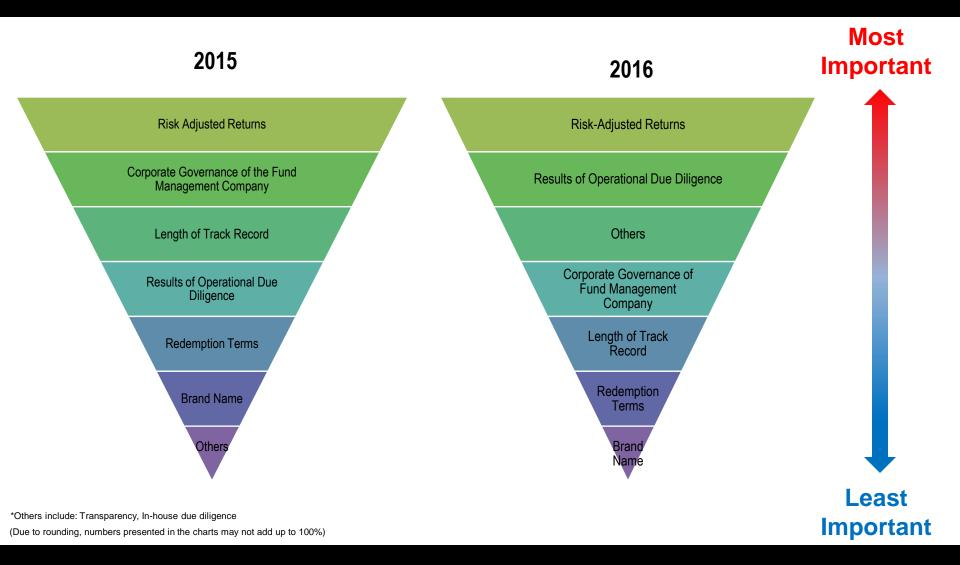


### INVESTMENT TRENDS (STRATEGIC ALLOCATION BY GEOGRAPHIC MANDATE)



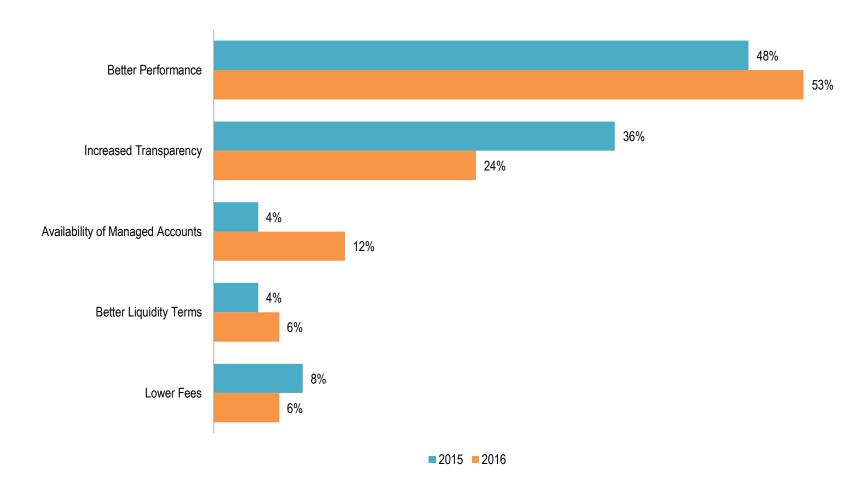


### INVESTMENT TRENDS (FACTORS THAT AFFECT INVESTMENT DECISION)





### INVESTMENT TRENDS (MOST LIKELY ELEMENT TO INCREASE ALLOCATION?)

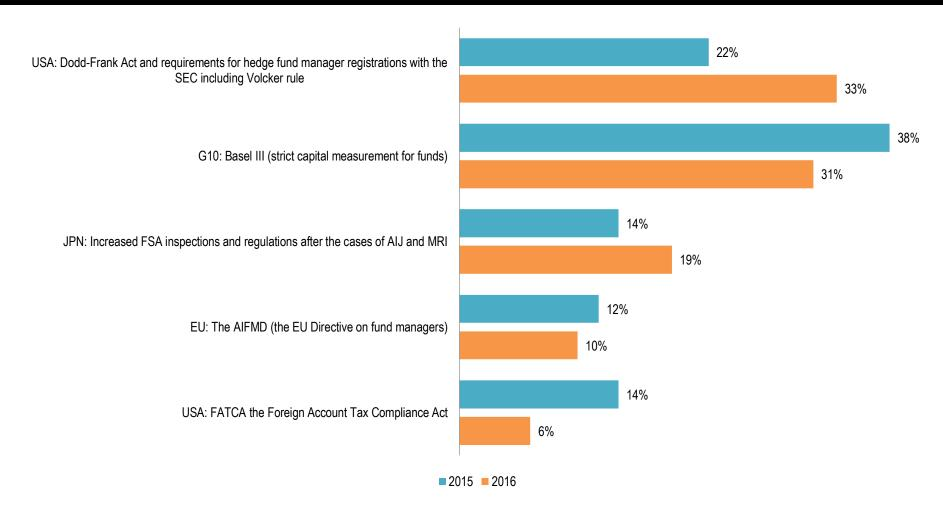




# SECTION IV: CHALLENGES

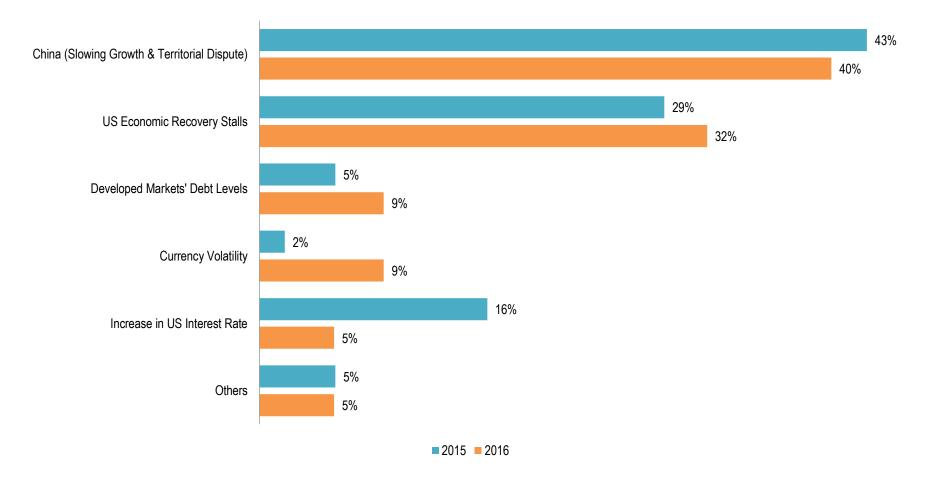


### CHALLENGES (WHAT IS YOUR GREATEST REGULATORY CHALLENGE?)





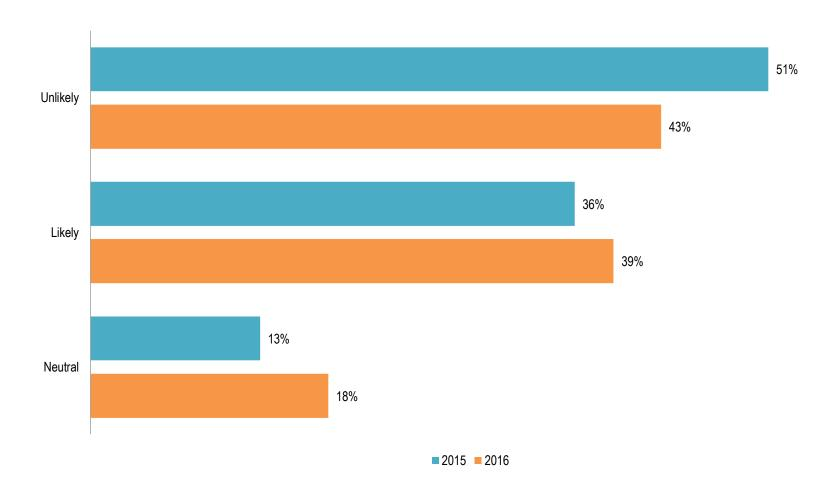
### CHALLENGES (YOUR GREATEST WORRY FOR 2016 AND BEYOND)



Others include: Middle East (ISIS), High Yield/Junk Bond Crisis, Energy Prices, etc. (Due to rounding, numbers presented in the charts may not add up to 100%)



## CHALLENGES (LIKELIHOOD OF A FINANCIAL CRISIS IN 2016)



#### ACCREDITED, QUALIFIED OR PROFESSIONAL INVESTORS ONLY

All data and/or information from Eurekahedge ("Information") used in this document is for institutional, accredited, qualified and/or professional investors only (as defined in the relevant jurisdiction) and in using this Information the user represents and warrants that: (I) he or she is an institutional, accredited, qualified and/or professional investor (as defined in the relevant jurisdiction of the user); and (ii) will use it for information purposes only.

#### **DISCLAIMER**

The Information used in this document is for information purposes only and is based entirely on information and data received from the relevant subjects and from other third party sources unless otherwise specified. Eurekahedge has not verified the factual accuracy, assumptions, calculations or completeness of the Information. Accordingly Eurekahedge makes no representation or warranty as to the accuracy or completeness of the Information. The Information does not constitute investment advice or counsel or solicitation for investment in any fund or product mentioned or any associates thereof and user is advised to seek independent professional advice at all times. The Information\_does not constitute or form part of, and should not be construed as, any offer for sale or subscription of, or any invitation to offer to buy or subscribe for, any securities, nor should it or any part of it form the basis of, or be relied on in any connection with, any contract or commitment whatsoever. Eurekahedge expressly disclaims any and all responsibility for any direct or consequential loss or damage of any kind whatsoever arising directly or indirectly from: (i) the use of the Information, (ii) reliance on any Information contained herein, (iii) any error, omission or inaccuracy in any such Information or (iv) any action resulting there from.

#### **DISCLOSURE**

Eurekahedge, may from time to time have interests in any of the funds mentioned or any associates thereof, and may from time to time have ongoing business dealings with any of the said funds or their associates.

#### **COPYRIGHT**

Copying all or any part of the Information is strictly prohibited under Copyright laws. All copyright breaches will be prosecuted. No part of this Information may be reproduced, stored in a retrieval system, or transmitted by any means, electronic, mechanical, photocopying, recording, or otherwise, or passed on to any other person or published, in whole or in part, for any purpose, without the prior written approval from Eurekahedge.

#### **EUREKAHEDGE PTE LTD**

In this notice "Eurekahedge Private Limited" and "Eurekahedge" means Eurekahedge Private Limited and any of its affiliated or associated companies and their directors, representatives or employees and/or any persons connected with them.



### CONTACT DETAILS

### Singapore

Nexus, #02-04 1 Fusionopolis Link

Singapore 138542

Phone: +65 6212 0925

Fax: +65 6224 7040

#### **United States**

1370 Broadway

Suite 511

New York, NY 10018

Phone: +1 646 380 1932

Fax: +1 212 518 1013

#### **Research Data Enquiries**

advisor@eurekahedge.com

#### **Subscription Enquiries**

sales@eurekahedge.com

### Media, Advertising and Marketing Opportunities

marketing@eurekahedge.com

www.eurekahedge.com